# Victoria Harbour: Realising Hong Kong's Potential





April 25, 2007



# Hong Kong in the 21<sup>st</sup> Century...



#### **The World's Most Efficient Economy**

- The Global Competitiveness Report, 2006-2007

# Hong Kong in the 21<sup>st</sup> Century

#### **The World's Best Airport**

- AETRA Survey / Skytrax Global Survey

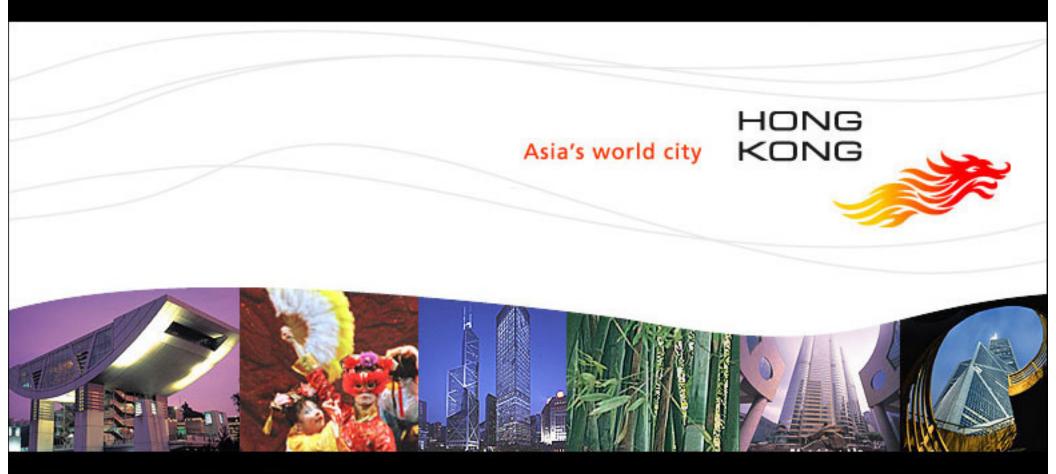
# Hong Kong in the 21<sup>st</sup> Century



#### **The World's Best Skyline**

- Emporis Annual Skyline Ranking

# Hong Kong in the 21<sup>st</sup> Century



# **Quality of Life?**

The World's Best Cities by Quality of Life (Mercer Consulting, April 2007):

- 1. Zurich
- 2. Geneva
- 3. Vancouver
- 4. Vienna
- 5. Auckland

- 6. Dusseldorf
- 7. Frankfurt
- 8. Munich
- 9. Bern
- 10. Sydney

# Hong Kong? 117<sup>th</sup> out of 215

# Hong Kong Harbour: A Source of So Much Potential




#### **A Changing Harbour**

#### The Vision The World Sees

The Waterfront Reality

# How to Lose a Harbour

"Visitors to Hong Kong who arrive expecting an easily accessible, vibrant waterfront like the ones in Sydney or Baltimore are in for a rude surprise: most of Hong Kong's shoreline is hidden behind skyscrapers, parking lots, utilities and highways"



# How to Lose a Harbour

"While Hong Kong's government was milking the harbour as a tax cow, it missed what was happening elsewhere in the world. Cities discovered that their weedy waterfronts could be reworked into the sort of environments that would attract and retain both tourist dollars and the creative minds that give a place fizz."

> 'How to Lose a Harbour' Time Magazine, May 2005





# Hong Kong Exemplifies What Can Go Awry in a City Without a Coherent Plan

- 'Taking back the Waterfront', Newsweek, January 2006

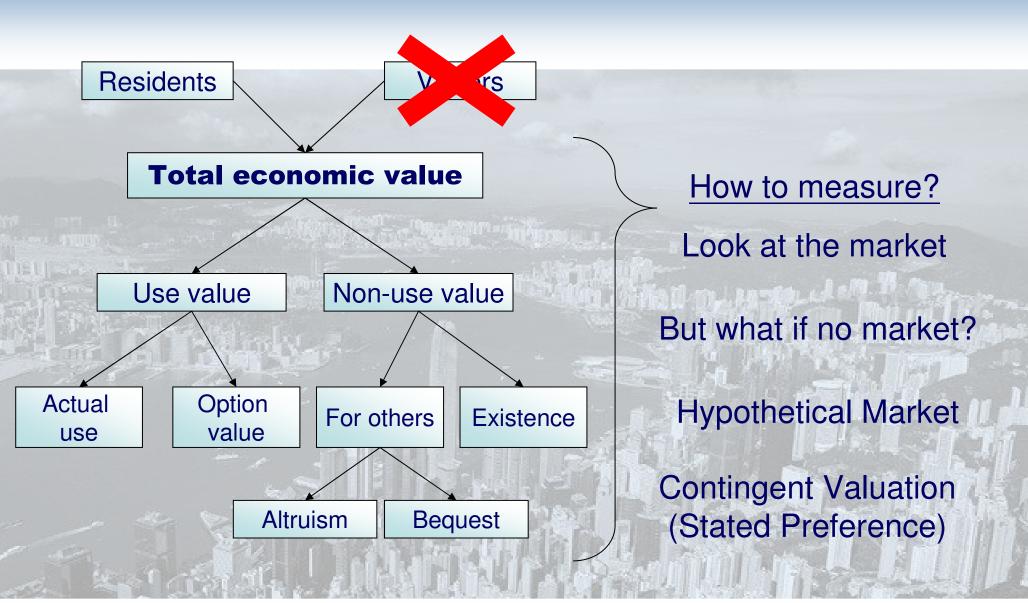


# **Objective of Study**

# "Put a Dollar Value on Improving the Planning and Development of Hong Kong's Harbour!"

## **The Harbour Values Study**

G H K



Κ

H

G

The Harbour Values Study

# **International Use of Contingent Valuation**

- Contingent Valuation is not new
- It has been used the world over and is now a subject in its own right
- Common applications include:
  - Cost Benefit Analysis
  - Demonstration of Importance
  - Priority Setting

Κ

G

- Design of Economic Instruments and Pricing
- Legal Damage Assessment

# **The Harbour Values Study**



# **A Famous Example**



G

Κ

# Exxon Valdez Oil Spill, 1989

11 million gallons of crude oil



Killed: 250,000 seabirds, 2,800 sea otters, 300 harbour seals, 250 bald eagles, up to 22 killer whales and an unknown number of salmon & herring

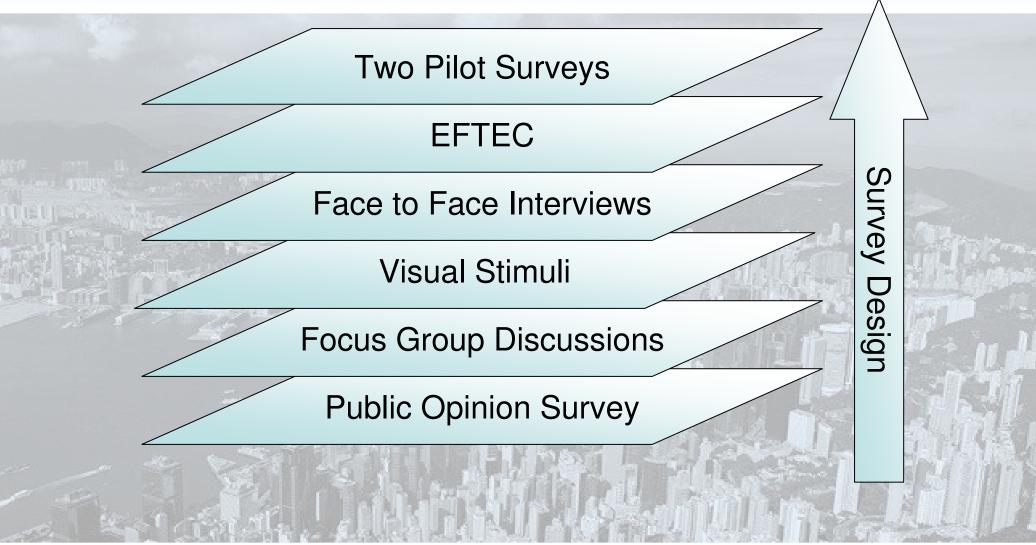
CV estimated value of preventing a similar accident: US\$2.8bn Out of court settlement in excess of US\$1 billion Nobel Prize winning economists led review, in favour of CV CV now accepted evidence for assessing legal damage claims The Harbour Values Study

# **Preparing the Survey**

Κ

G

Н



## **The Harbour Values Study**

# **The Survey Sample**

Κ

Н

G



Usage of the Harbour

**Perceptions of the Harbour** 

Ideal Future of the Harbour

Willingness to Pay for Ideal Scenario

**The Harbour Values Study** 

# Selecting an ideal harbour...



#### 5. Promenade



#### 2. Residential



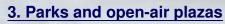
#### 6. Water activities



#### 9. Covered walkways



# 10. Commercial





#### 7. Roads and highways



#### 4. Cultural facilities



#### 8. Open-air eating places




#### 11. Recreational places 12. Ground level access to the harbour



### **The Harbour Values Study**







#### **The Harbour Values Study**

Harbour Business Forum

G H K

# Willingness to Pay...

In order to understand how valuable your selected slides are to you, we would like you to imagine how much you would be willing to pay for them on a monthly basis out of your own income?

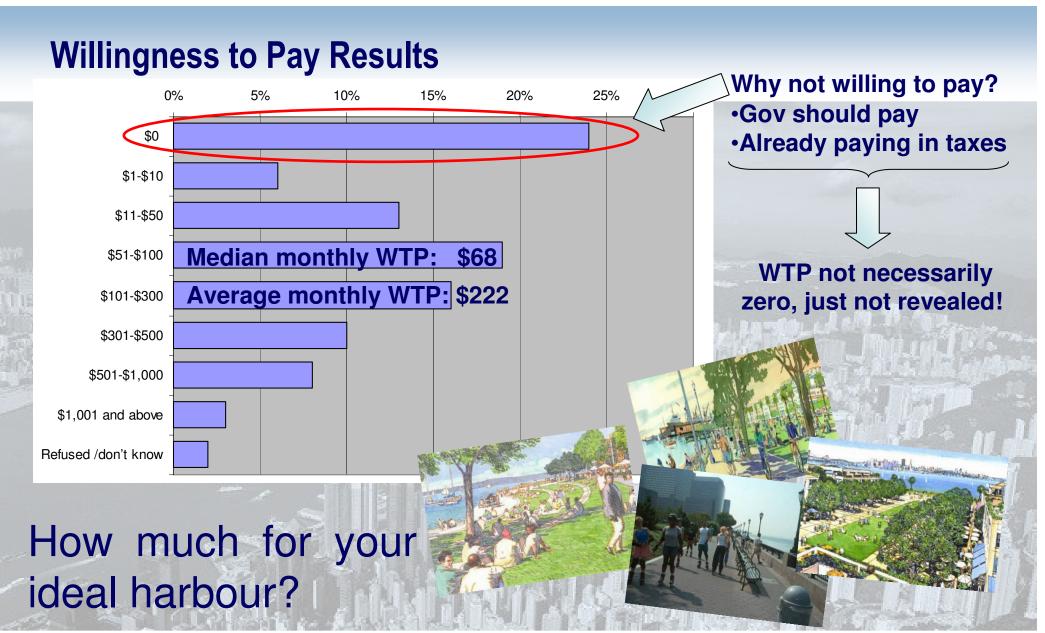
For example, given how much you spend each month on things like your mobile phone and eating out, how much would you be willing to pay?

How much for your ideal harbour?



#### The Harbour Values Study

G H K



G

Κ

#### **The Harbour Values Study**

# Willingness to Pay Results Average length of time willing to pay for: 5.8 years Average individual contingent valuation: \$12,573 (NPV) \$73 billon How much for your ideal harbour?

Κ

## **The Harbour Values Study**

# **\$73 billion in context**

H

G

Κ

- Government spending in 2005:
  - Capital Projects
  - Expenditure on Health
  - Expenditure on Education
- = \$34 billion
- = \$28 billion
- = \$26 billion
- Fixed assets of HK Airport Authority = \$48 billion
- Fixed assets of MTR Corporation = \$103 billion

# The Harbour Values Study

# **Key Messages**

Κ







90% want a harbour featuring green spaces, recreational areas and promenades

# \$73 billion

Improved harbour planning and development is valued at \$73bn – high and cannot be ignored

**The Harbour Values Study** 

# **Moving Forward – Public Policy Implications**

Provides powerful evidence of the need for public policy change

Parks and recreational areas should be a policy priority

Useful techniques for better public policy decision making

A better harbour is affordable because it is valued by the public and will contribute to Hong Kong as an attractive place to live, work and visit

> Realising Potential is Key to Competitiveness!!

#### The Harbour Values Study

... To a Better Hong Kong



# Thank you. Any questions? **The Harbour Values Study**

